## Multilayer Ceramic Chip Capacitors

## CGA1A2C0G1H120J030BA



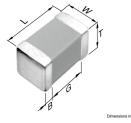






#### TDK item description CGA1A2C0G1H120JT\*\*\*\*

Applications	Automotive Grade	
Feature	General General (Up to 50V)  AEC-Q200 AEC-Q200	
Series	CGA1(0603) [EIA 0201]	
Status	Production	



	Size	
Length(L)	0.60mm ±0.03mm	
Width(W)	0.30mm ±0.03mm	
Thickness(T)	0.30mm ±0.03mm	
Terminal Width(B)	0.10mm Min.	
Terminal Spacing(G)	0.20mm Min.	
Recommended Land Pattern (PA)	0.25mm to 0.35mm	
Recommended Land Pattern (PB)	0.20mm to 0.30mm	
Recommended Land Pattern (PC)	0.25mm to 0.35mm	

Electrical Characteristics		
Capacitance	12pF ±5%	
Rated Voltage	50VDC	
Temperature Characteristic	C0G(0±30ppm/°C)	
Q (Min.)	640	
Insulation Resistance (Min.)	10000ΜΩ	

Other	
Soldering Method	Reflow
AEC-Q200	Yes
Packing	Punched (Paper)Taping [180mm Reel]
Package Quantity	15000pcs

<sup>!</sup> Images are for reference only and show exemplary products. ! This PDF document was created based on the data listed on the TDK Corporation website.

<sup>!</sup> All specifications are subject to change without notice.

### CGA1A2C0G1H120J030BA

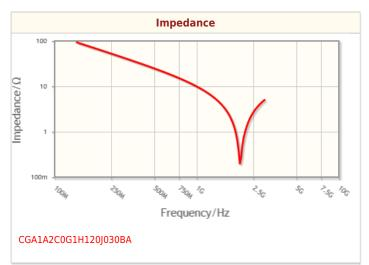


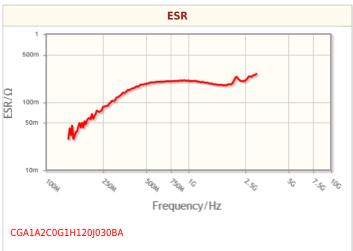


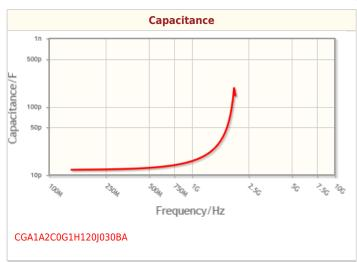


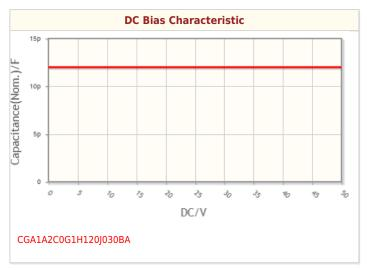


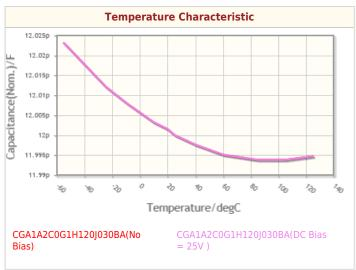
## Characteristic Graphs(This is reference data, and does not guarantee the products characteristics.)











<sup>!</sup> Images are for reference only and show exemplary products.

<sup>!</sup> This PDF document was created based on the data listed on the TDK Corporation website.

<sup>!</sup> All specifications are subject to change without notice.

## CGA1A2C0G1H120J030BA

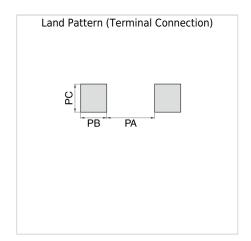








# **Associated Images**



<sup>!</sup> This PDF document was created based on the data listed on the TDK Corporation website.

<sup>!</sup> All specifications are subject to change without notice.