

DATA SHEET: DomiLED[™] AllnGaP : DRx-NJS

DomiLED™

Synonymous with function and performance, the DomiLED[™] series is perfectly suited for a variety of cross-industrial applications due to its small package outline, durability and superior brightness.

Features:

- > High brightness surface mount LED using thin film technology.
- > 120° viewing angle.
- > Small package outline (LxWxH) of 3.2 x 2.8 x 1.8mm.
- > Qualified according to JEDEC moisture sensitivity Level 2.
- > Compatible to both IR reflow soldering.
- > Environmental friendly; RoHS compliance.
- > Compliance to automotive standard; AEC-Q101.
- > Superior Corrosion Resistant.

Applications:

> Automotive: Interior applications, eg: switches, telematics, climate control system, dashboard, etc

> Signage: full colour display video notice board, signage, special effect lighting.

> Industrial: white goods (eg: Oven, microwave, etc.), light bar, illuminated advertising.







 \odot 2005 DomiLED is a trademark of DOMINANT Opto Technologies. All rights reserved. Product specifications are subject to change without notice.

Optical Characteristics at Tj=25°C

Part Ordering	Color	Viewing	Luminous Inte		
Number		Angle°	Min.	Тур.	Max.
DRS-NJS-TU1-1	Super Red, 632nm	120	285.0	355.0	560.0
DRS-NJS-T2U-1	Super Red, 632nm	120	355.0	450.0	715.0
DRS-NJS-UV1-1	Super Red, 632nm	120	450.0	560.0	900.0
DRR-NJS-T2U-1	Red, 625nm	120	355.0	450.0	715.0
DRA-NJS-UV1-1	Amber, 615nm	120	450.0	560.0	900.0
DRO-NJS-UV1-1	Orange, 605nm	120	450.0	560.0	900.0
DRY-NJS-TU2-1	Yellow, 587nm	120	285.0	450.0	715.0
DRY-NJS-UV1-1	Yellow, 587nm	120	450.0	560.0	900.0

NOTE

1. All part number above comes in a quantity of 2000 units per reel.

2. Luminous intensity is measured with an accuracy of \pm 11%.

3. Wavelength binning is carried for all units as per the wavelength-binning table. Only one wavelength group is allowed for each reel.

4. An optional Vf bining is also available upon request. Bining scheme is as per following table.

Electrical Characteristics at Tj=25°C

	١	Vf @ If = 20mA		Vr @ Ir = 10uA	
Part Number	Min. (V)	Typ. (V)	Max. (V)	Min. (V)	
DRx-NJS	1.8	2.1	2.6	12	

Forward voltages are measure using a current pulse of 1 ms and with an accuracy of \pm 0.1V.

Absolute Maximum Ratings

	Maximum Value	Unit
DC forward current	50	mA
Peak pulse current; (tp ≤ 10µs, Duty cycle = 0.10)	100	mA
Reverse voltage	12	V
ESD threshold (HBM)	2	kV
LED junction temperature	120	°C
Operating temperature	-40 +100	°C
Storage temperature	-40 +100	°C
Power dissipation (at room temperature)	130	mW
Thermal resistance		
- Junction / ambient, R _{th JA}	380	K/W
- Junction / solder point, R _{th JS} (Mounting on FR4 PCB, pad size >= 16 mm ² per pad)	280	K/W

DOMINANT[™] **Opto Technologies** Innovating Illumination

haracteristics				
	Symbol	Part Number	Value	Unit
Temperature coefficient of Adom (typ)	TC a dom (typ)	DRS-NJS	0.06	nm / K
I _F = 20mA; 0 °C <= T <= 85 °C	doni (typ)	DRR-NJS	0.07	
		DRA-NJS	0.07	
		DRO-NJS	0.08	
		DRY-NJS	0.09	
Temperature coefficient of V _{F (typ)}	TCV	DRS-NJS	-3.9	mV / K
I _F = 20mA; 0 °C <= T <= 85 °C		DRR-NJS	-2.3	
		DRA-NJS	-2.2	
		DRO-NJS	-2.0	
		DRY-NJS	-1.9	
T		DRS-NJS	-0.6	% / K
Temperature coefficient of I _{V (typ)}	TCIV	DRR-NJS	-0.6	
I _F = 20mA; 0 °C <= T <= 85 °C		DRA-NJS	-0.7	
		DRO-NJS	-0.9	
		DRY-NJS	-1.1	

Wavelength Grouping at Tj=25°C

Color	Group	Wavelength distribution (nm)
DRS; Super Red	Full	625 - 640
DRR; Red	Full	620 - 630
DRA; Amber	Full	610 - 621
	W	610 - 615
	Х	615 - 621
DRO; Orange	Full	600 - 612
	W	600 - 603
	Х	603 - 606
	Y	606 - 609
	Z	609 - 612
DRY; Yellow	Full	582 - 594
	W	582 - 585
	Х	585 - 588
	Y	588 - 591
	Z	591 - 594

Dominant wavelength is measured with an accuracy of ± 1 nm.

Luminous Intensity Group at Tj=25°C

Brightness Group	Luminous Intensity IV (mcd)
T1	285.0355.0
T2	355.0450.0
U1	450.0560.0
U2	560.0715.0
V1	715.0900.0

Luminous intensity is measured with an accuracy of \pm 11%.

Vf Bining (Optional)

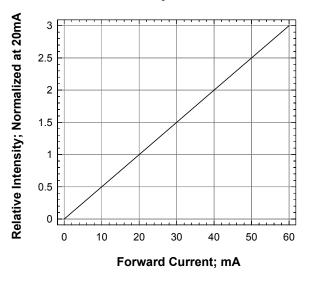
Vf @ If = 20mA	
V1	1.80 1.95
V2	1.95 2.10
V3	2.10 2.25
V4	2.25 2.40
V5	2.40 2.55
V6	2.55 2.70

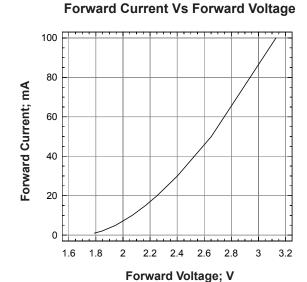
Forward voltage, Vf is measured with an accuracy of \pm 0.1V.

Please consult sales and marketing to incorporate special part number to incorporate Vf binning.

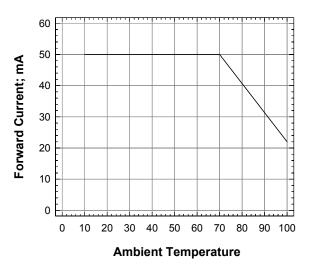


Relative Intensity Vs Forward Current

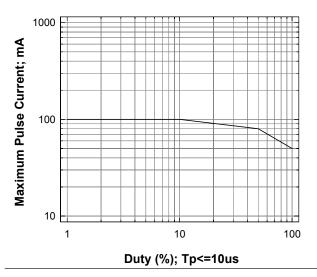




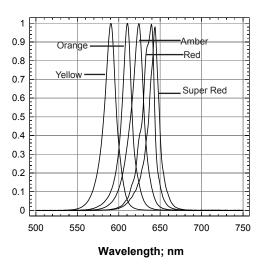
Forward Current Vs Ambient Temperature



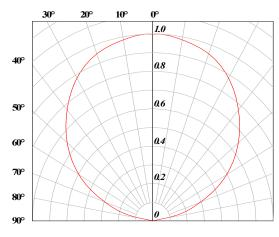
Maximum Pulse Current Vs Duty Cycle



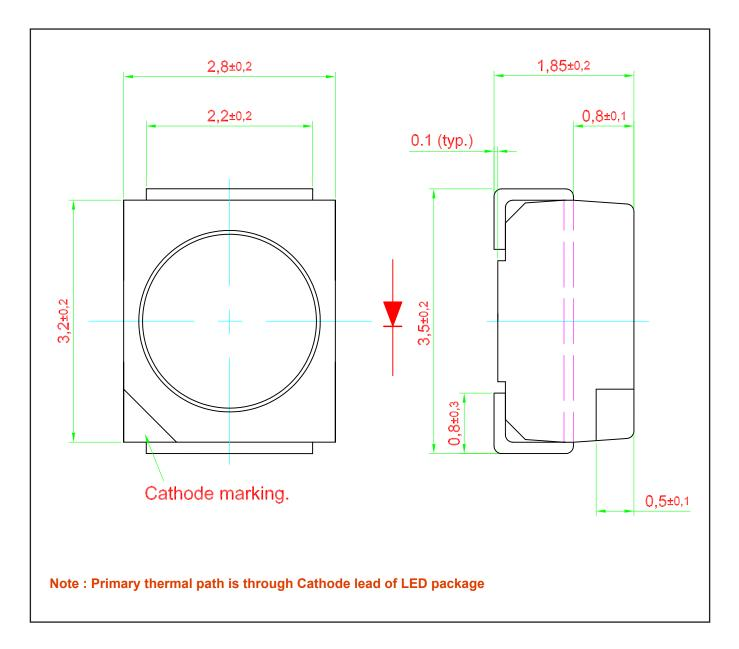
Relative Intensity Vs Wavelength



Radiation Pattern







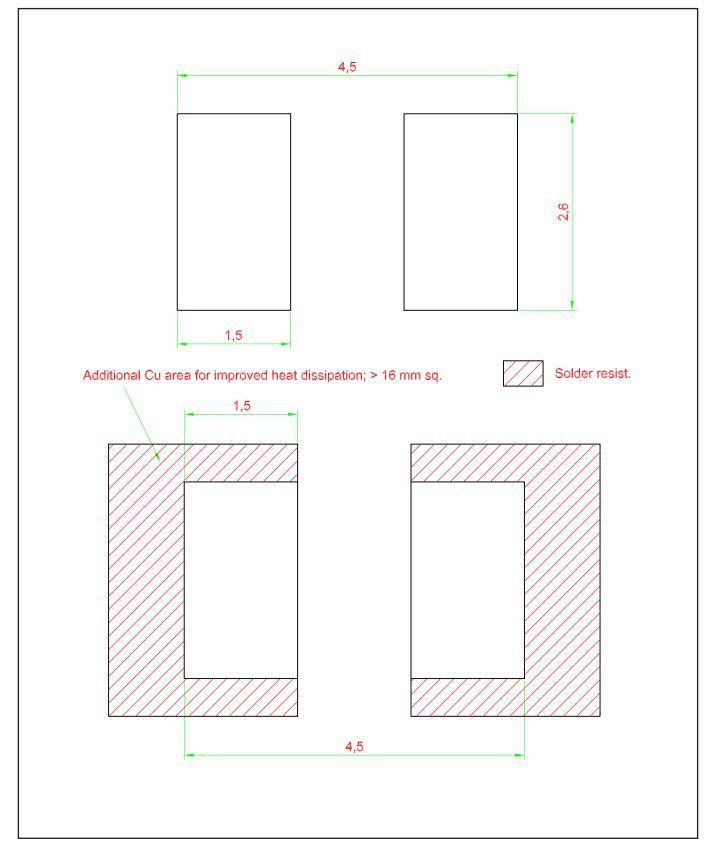
Material

	Material
Lead-frame	Cu Alloy With Ag Plating
Package	High Temperature Resistant Plastic, PPA
Encapsulant	Ероху
Soldering Leads	Sn-Sn Plating

Opto Technologies Innovating Illumination

DOMINANT[™]

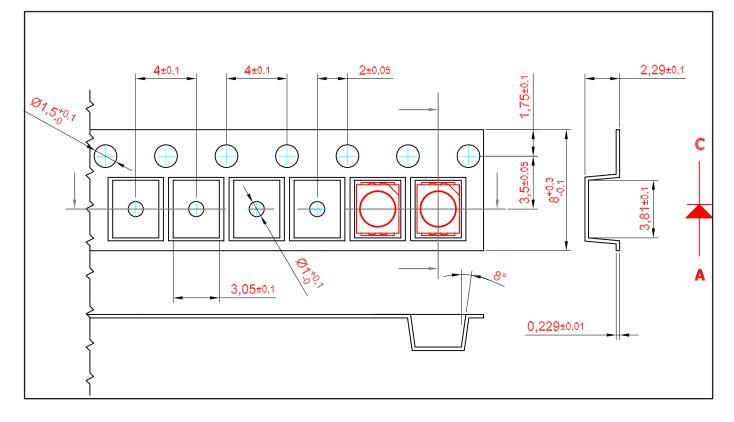
Recommended Solder Pad

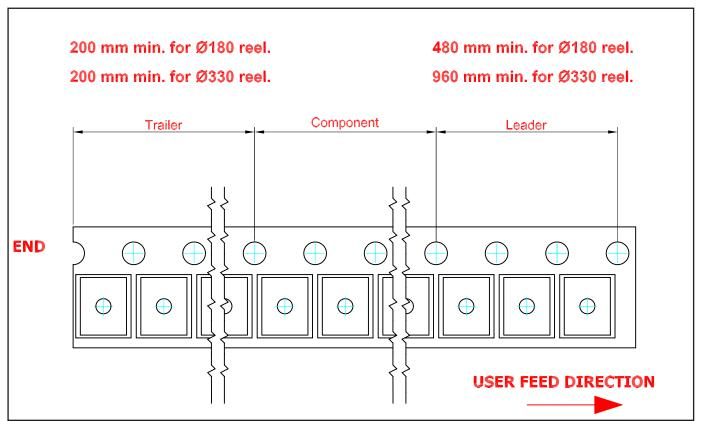


DOMINANT[™] Opto Technologies Innovating Illumination

Taping and orientation

- Reels come in quantity of 2000 units.
- Reel diameter is 180 mm.

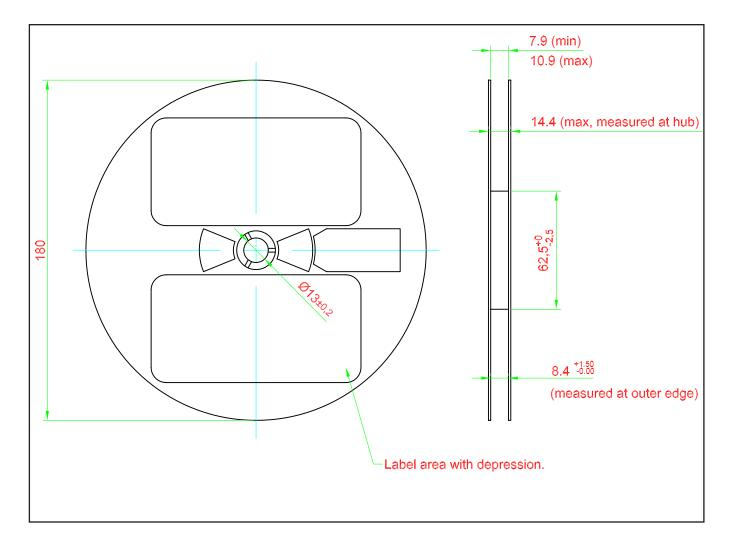






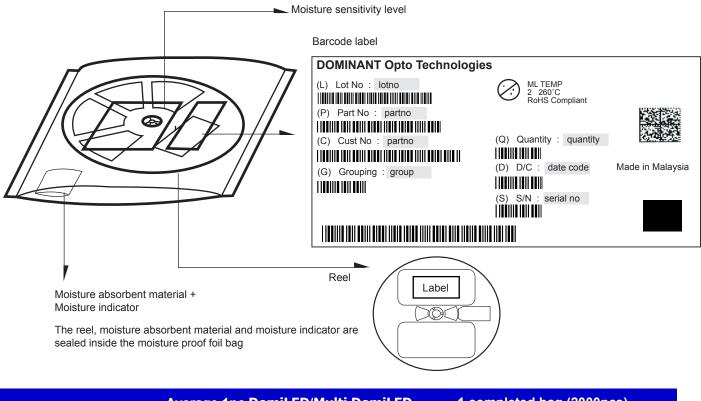
AllnGaP : DRx-NJS

Packaging Specification

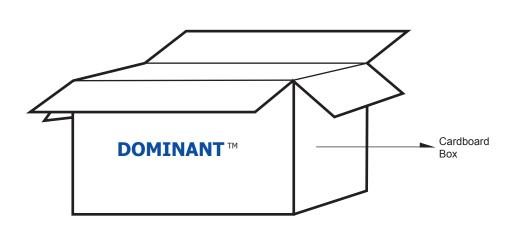


DOMINANT™ Opto Technologies Innovating Illumination DOMINANT™ Opto Technologies Innovating Illumination

Packaging Specification



	Average 1pc DomiLED/Multi DomiLED	1 completed bag (2000pcs)	
Weight (gram)	0.034	240 ± 10	

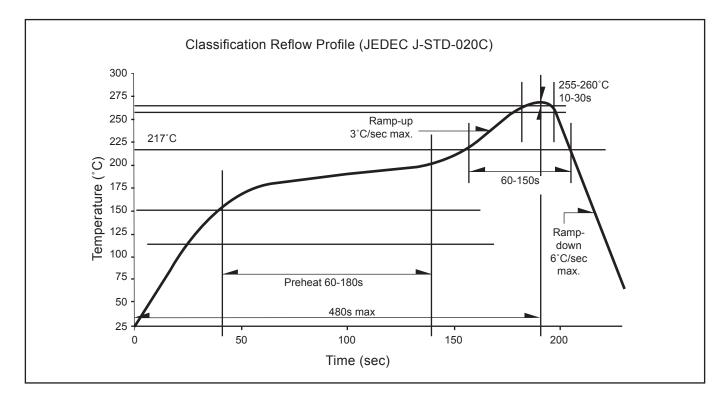


For **DomiLED**[™]

Cardboard Box Size	Dimensions (mm)	Empty Box Weight (kg)	Reel / Box
Super Small	325 x 225 x 190	0.38	9 reels MAX
Small	325 x 225 x 280	0.54	15 reels MAX
Medium	570 x 440 x 230	1.46	60 reels MAX
Large	570 x 440 x 460	1.92	120 reels MAX



Recommended Pb-free Soldering Profile



Revision History

i.

Page	Subjects	Date of Modification
2	Print Error on DC Forward Current	19 Jan 2009
2	- Update Max Current to 50mA - Update Max Current Vs Ambient Temperature	09 Jul 2009
4	Add Maximum Pulse Current Vs Duty Ratio	22 Jul 2009
4	Add Vf binning	30 Oct 2009
2, 3	Update Thermal Resistance and Characteristics	18 Mar 2010
2	Add new partno: DRS-NJS-T2U-1	26 Aug 2010
2	Add new partno: DRS-NJS-UV1-1	29 Dec 2010
5	Typo error on Vf Binning	08 Apr 2011
4	Update Characteristics	18 Jan 2012
2	Add new partno: DRY-NJS-TU2-1	09 Dec 2013
3	Update Power Dissipation	13 Mar 2014
1, 6, 7, 11	Add Features Add Note in Packaging Outline Update Graph: Forward Current Vs Forward Voltage Update Packaging Specification	30 Oct 2015

NOTE

All the information contained in this document is considered to be reliable at the time of publishing. However, DOMINANT Opto Technologies does not assume any liability arising out of the application or use of any product described herein.

DOMINANT Opto Technologies reserves the right to make changes to any products in order to improve reliability, function or design.

DOMINANT Opto Technologies products are not authorized for use as critical components in life support devices or systems without the express written approval from the Managing Director of DOMINANT Opto Technologies.

About Us

DOMINANT Opto Technologies is a dynamic Malaysian Corporation that is among the world's leading SMT LED Manufacturers. An excellence – driven organization, it offers a comprehensive product range for diverse industries and applications. Featuring an internationally certified quality assurance acclaim, DOMINANT's extra bright LEDs are perfectly suited for various lighting applications in the automotive, consumer and communications as well as industrial sectors. With extensive industry experience and relentless pursuit of innovation, DOMINANT's state-of-art manufacturing, research and testing capabilities have become a trusted and reliable brand across the globe. More information about DOMINANT Opto Technologies can be found on the Internet at http://www.dominant-semi.com.

Please contact us for more information:

DOMINANT Opto Technologies Sdn. Bhd. Lot 6, Batu Berendam, FTZ Phase III, 75350 Melaka, Malaysia Tel: (606) 283 3566 Fax: (606) 283 0566 E-mail: sales@dominant-semi.com

