

SGM3139 6-Channel 1-Wire Dimming LED Driver with Ultra Low Dropout Current Source

GENERAL DESCRIPTION

The SGM3139 is a 6-channel ultra low dropout constant source parallel LED driver. The SGM3139 uses an internal resistor to set the bias current for six LEDs, which are matched to $\pm 3\%$.

The SGM3139 incorporates a single wire interface to program the output current at 16 continuous steps. It has an internal deglitch circuit for filtering the noise of the EN input.

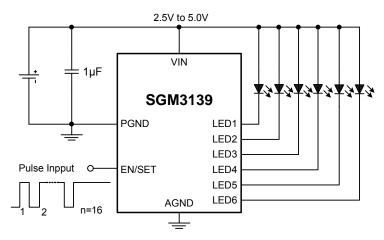
The SGM3139 requires only a 35mV dropout voltage at a 20mA load. The feature makes SGM3139 ideal for battery-operated systems, such as personal digital assistants.

The SGM3139 is available in Green TQFN-3×3-16L and TDFN-3×3-10L packages and is specified over an ambient temperature range of -40°C to +85°C.

FEATURES

- Ultra Low Dropout: 35mV/20mA
- Support up to 6 LEDs
- LED Sink Current 20mA
- ±3% LED Current Matching
- Deglitch Circuit
- Thermal Shutdown Protection
- 16-Step Brightness Control
- No EMI and Switch Noise
- Operating Temperature Range: -40°C to +85°C
- Available in Green TQFN-3x3-16L and TDFN-3x3-10L Packages

TYPICAL APPLICATION



APPLICATIONS

Wireless Handsets MP3, MP4, and PMP Cellular Phones Portable Communication Devices Digital Cameras, Camcorders PDAs, Palmtops, and Handy Terminals Battery-Powered Equipment



6-Channel 1-Wire Dimming LED Driver with Ultra Low Dropout Current Source

PACKAGE/ORDERING INFORMATION

MODEL	ORDER NUMBER	PACKAGE DESCRIPTION	SPECIFIED TEMPERATURE RANGE	MARKING INFORMATION	PACKAGE OPTION	
SGM3139	SGM3139YTQ16G/TR	TQFN-3×3-16L	-40°C to +85°C	3139TQ	Tape and Reel, 3000	
3GIWI3139	SGM3139YD10G/TR	TDFN-3×3-10L	-40°C to +85°C	SGM3139D	Tape and Reel, 3000	

ABSOLUTE MAXIMUM RATINGS

V _{IN} to GND	0.3V to 6V
The Other Pins to GND	0.3V to 6V
Power Dissipation, $P_D \textcircled{O} T_A = 25^{\circ}C$	
TQFN-3×3-16L	1.47W
TDFN-3×3-10L	1.67W
Storage Temperature Range	40°C to +150°C
Junction Temperature	150°C
Operating Temperature Range	40°C to +85°C
Lead Temperature (Soldering 10 sec)	
	260°C
ESD Susceptibility	
НВМ	4000V
MM	400V

NOTES:

1. The thermal resistance figures are for general reference only. Actual thermal characteristics may vary with the PCB layout, size of metal trace, the thermal conduction path between metal layers and the environment of the system.

2. Stresses beyond those listed under "Absolute Maximum Ratings" may cause permanent damage to the device. These are stress ratings only, and functional operation of the device at these or any other conditions beyond those indicated in the operational sections of the specifications is not implied. Exposure to absolute maximum rating conditions for extended periods may affect device reliability.

CAUTION

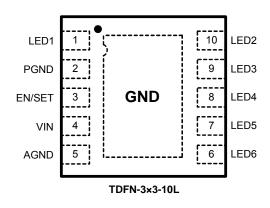
This integrated circuit can be damaged by ESD if you don't pay attention to ESD protection. SGMICRO recommends that all integrated circuits be handled with appropriate precautions. Failure to observe proper handling and installation procedures can cause damage. ESD damage can range from subtle performance degradation to complete device failure. Precision integrated circuits may be more susceptible to damage because very small parametric changes could cause the device not to meet its published specifications.

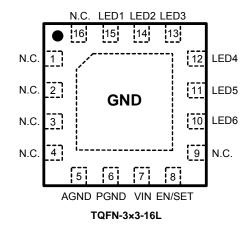
SGMICRO reserves the right to make any change in circuit design, specification or other related things if necessary without notice at any time. Please contact SGMICRO sales office to get the latest datasheet.



6-Channel 1-Wire Dimming LED Driver with Ultra Low Dropout Current Source

PIN CONFIGURATIONS (TOP VIEW)





PIN DESCRIPTION

PIN NUMBER		PIN	
TQFN-3×3-16L	TDFN-3×3-10L	NAME	PIN FUNCTION
5	5	AGND	Analog Ground.
6	2	PGND	Power Ground.
7	4	VIN	Power Input Voltage.
8	3	EN/SET	Enable Input (Active High). One wire interface for LED Dimming connects to GPIO pin of MCU.
1, 2, 3, 4, 16	_	N.C.	No Internal Connection.
10	6	LED6	Current Sink for LED6. Connect to cathode of external white LED.
11	7	LED5	Current Sink for LED5. Connect to cathode of external white LED.
12	8	LED4	Current Sink for LED4. Connect to cathode of external white LED.
13	9	LED3	Current Sink for LED3. Connect to cathode of external white LED.
14	10	LED2	Current Sink for LED2. Connect to cathode of external white LED.
15	1	LED1	Current Sink for LED1. Connect to cathode of external white LED.
GND	GND	Exposed Pad	Exposed pad should be soldered to PCB board and connected to GND.



6-Channel 1-Wire Dimming LED Driver with Ultra Low Dropout Current Source

ELECTRICAL CHARACTERISTICS

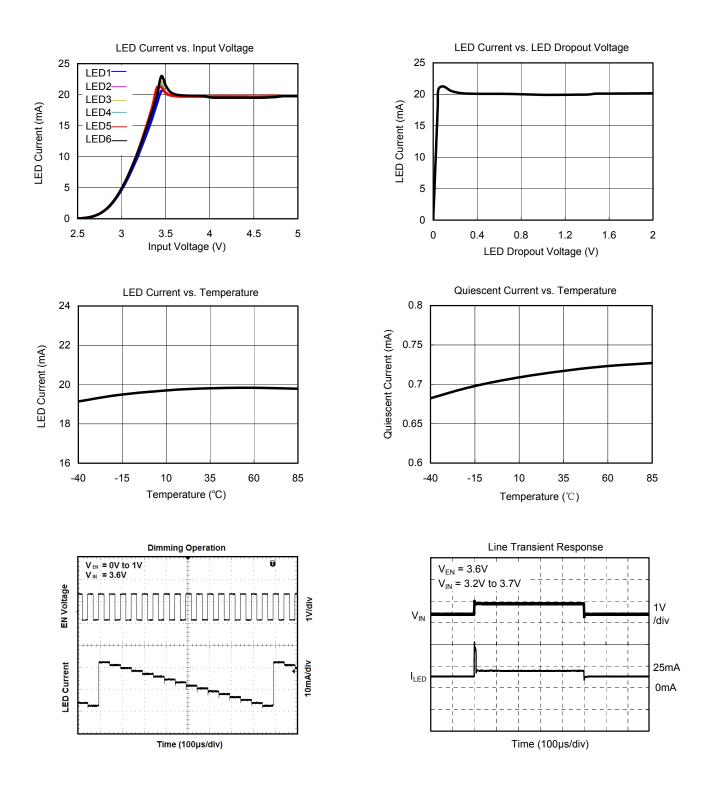
(V_{IN} = 3.6V, C_{IN} = 1µF, T_A = +25°C, unless otherwise noted.)

F	PARAMETER	SYMBOL	CONDITIONS	MIN	TYP	MAX	UNITS
Operation Voltage Range		V _{IN}		2.5		5.0	V
EN/SET Pu	II Low Current		V _{EN/SET} = 1.8V		0.01		μA
Quiescent F	Power Supply Current	Ι _Q	V _{IN} = 5.0V, LED OFF		0.72		mA
Shutdown (Current	I _{SHDN}	V _{EN/SET} = 0V, V _{IN} = 5.0V		0.1	5	μA
ILEDx Accura	асу	I _{LED-ERR}		-10		+10	%
LED Currer	LED Current Deviation Matching			-3		+3	%
LED Dropout Voltage		V _{LED}	I_{LEDx} = 20mA, V_{LED} @ I_{LEDx} = 90% × I_{LED}		35		mV
EN/SET Lo	EN/SET Low Time for Shutdown				1.6		ms
EN/SET Lo	w Time for Dimming	T _{LO}		0.5		500	μs
EN/SET Hig	gh Time for Dimming	T _{HI}		0.5			μs
EN/SET Logic-High Voltage		VIH	V _{EN} > V _{IH} for Enable IH	1.2			V
Threshold	Logic-Low Voltage	VIL	V _{EN} < V _{IL} for Disable IL			0.5	V
Thermal Sh	Thermal Shutdown Temperature				145		°C
Hysteresis	Temperature				10		°C



6-Channel 1-Wire Dimming LED Driver with Ultra Low Dropout Current Source

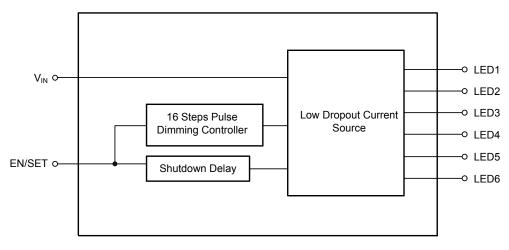
TYPICAL PERFORMANCE CHARACTERISTICS





6-Channel 1-Wire Dimming LED Driver with Ultra Low Dropout Current Source

FUNCTION BLOCK DIAGRAM



APPLICATION INFORMATION

LED Connection

The SGM3139 supports up to 6 white LEDs. The six LEDs are connected from VIN to TQFN-3×3-16L package's pin 10, 11, 12, 13, 14 and 15 respectively. For TDFN-3×3-10L package, cathodes of white LEDs are connected to pin1, 6, 7, 8, 9, and 10. The LED pins can be left floating if the white LEDs are not used.

Brightness Control

The SGM3139 implements a pulse dimming method to control the brightness of white LEDs. Users can easily configure the LED current from 1.25mA to 20mA by a serial pulse. The dimming of white LEDs' current can be achieved by applying a pulse signal to the EN/SET pin. There are totally 16 steps of current that could be set by users. The detail operation of brightness dimming is showed in the Figure 1.

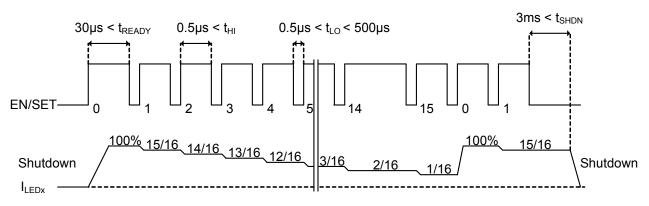
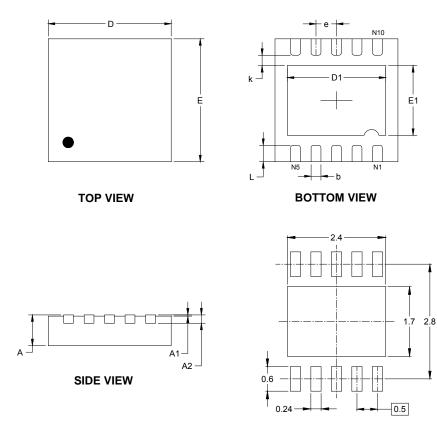


Figure 1. Brightness Control by Pulse Dimming



PACKAGE OUTLINE DIMENSIONS

TDFN-3×3-10L



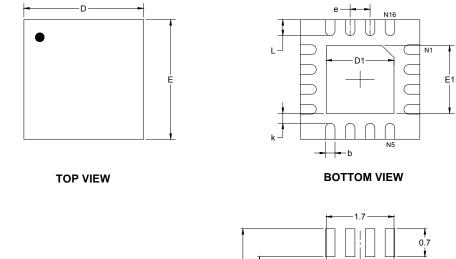
RECOMMENDED LAND PATTERN (Unit: mm)

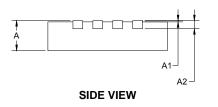
Symbol		nsions meters	Dimensions In Inches		
	MIN	MAX	MIN	MAX	
A	0.700	0.800	0.028	0.031	
A1	0.000	0.050	0.000	0.002	
A2	0.203	3 REF	0.008 REF		
D	2.900	3.100	0.114	0.122	
D1	2.300	2.600	0.091	0.103	
E	2.900	3.100	0.114	0.122	
E1	1.500	1.800	0.059	0.071	
k	0.200 MIN		800.0	3 MIN	
b	0.180	0.300	0.007	0.012	
е	0.500	0.500 TYP 0.020 TY		TYP	
L	0.300	0.500	0.012	0.020	

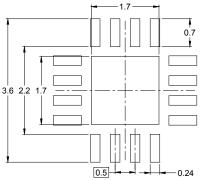


PACKAGE OUTLINE DIMENSIONS

TQFN-3×3-16L







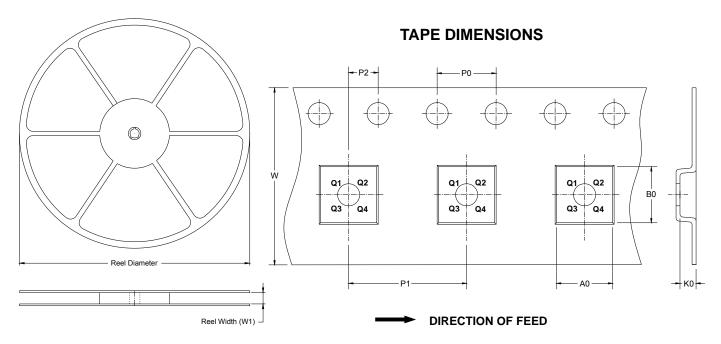
RECOMMENDED LAND PATTERN (Unit: mm)

Symbol	-	nsions meters	Dimensions In Inches		
	MIN	MAX	MIN	MAX	
A	0.700	0.800	0.028	0.031	
A1	0.000	0.050	0.000	0.002	
A2	0.203	REF	0.008 REF		
D	2.900	3.100	0.114	0.122	
D1	1.600	1.800	0.063	0.071	
E	2.900	3.100	0.114	0.122	
E1	1.600	1.800	0.063	0.071	
k	0.200) MIN	/IN 0.008 MIN		
b	0.180	0.300	0.007	0.012	
e	0.500 TYP		0.020) TYP	
L	0.300	0.500	0.012	0.020	



TAPE AND REEL INFORMATION

REEL DIMENSIONS



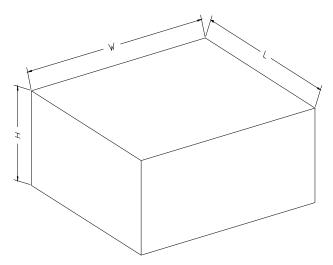
NOTE: The picture is only for reference. Please make the object as the standard.

KEY PARAMETER LIST OF TAPE AND REEL

Package Type	Reel Diameter	Reel Width W1 (mm)	A0 (mm)	B0 (mm)	K0 (mm)	P0 (mm)	P1 (mm)	P2 (mm)	W (mm)	Pin1 Quadrant
TQFN-3×3-16L	13″	12.40	3.35	3.35	1.13	4.00	4.00	2.00	12.00	Q1
TDFN-3×3-10L	13″	12.4	3.35	3.35	1.13	4.00	8.00	2.00	12.00	Q1



CARTON BOX DIMENSIONS



NOTE: The picture is only for reference. Please make the object as the standard.

KEY PARAMETER LIST OF CARTON BOX

Reel Type	Length (mm)	Width (mm)	Height (mm)	Pizza/Carton	
13″	386	280	370	5	

