

May 2013

13 child that een ss.

FDD86326 N-Channel Shielded Gate PowerTrench[®] MOSFET

FDD86326

N-Channel Shielded Gate PowerTrench[®] MOSFET 80 V, 37 A, 23 m Ω

Features

- Shielded Gate MOSFET Technology
- Max $r_{DS(on)}$ = 23 m Ω at V_{GS} = 10 V, I_D = 8 A
- Max r_{DS(on)} = 37 mΩ at V_{GS} = 6 V, I_D = 4.6 A
- High performance trench technology for extremely low r_{DS(on)}
- High power and current handling capability in a widely used surface mount package
- Very low Qg and Qgd compared to competing trench technologies
- Fast switching speed
- 100% UIL tested
- RoHS Compliant

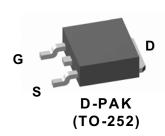


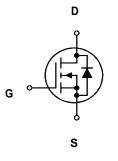
General Description

This N-Channel MOSFET is produced using Fairchild Semiconductor's advanced PowerTrench[®] process that incorporates Shielded Gate technology. This process has been optimized for $r_{DS(on)}$, switching performance and ruggedness.

Application

■ DC - DC Conversion





MOSFET Maximum Ratings T_C = 25 °C unless otherwise noted

Symbol	Parameter			Ratings	Units	
V _{DS}	Drain to Source Voltage			80	V	
V _{GS}	Gate to Source Voltage			±20	V	
I _D	Drain Current -Continuous	T _C = 25 °C		37		
	-Continuous	T _A = 25 °C	(Note 1a)	8	Α	
	-Pulsed			40		
E _{AS}	Single Pulse Avalanche Energy		(Note 3)	121	mJ	
P _D	Power Dissipation	T _C = 25 °C		62	w	
	Power Dissipation	T _A = 25 °C	(Note 1a)	3.1	V	
T _J , T _{STG}	Operating and Storage Junction Temperature Range			-55 to +150	°C	


Thermal Characteristics

$R_{ ext{ heta}JC}$	Thermal Resistance, Junction to Case	2.0	°C///
$R_{\theta JA}$	Thermal Resistance, Junction to Ambient (Note 1a) 40	°C/W

Package Marking and Ordering Information

Device Marking	Device	Package	Reel Size	Tape Width	Quantity
FDD86326	FDD86326	D-PAK(TO-252)	13 "	12 mm	2500 units

Symbol	Parameter	Test Conditions	Min	Тур	Max	Units
Off Chara	cteristics					
BV _{DSS}	Drain to Source Breakdown Voltage	I _D = 250 μA, V _{GS} = 0 V	80			V
ΔBV_{DSS} ΔT_J	Breakdown Voltage Temperature Coefficient	$I_D = 250 \ \mu$ A, referenced to 25 °C		67		mV/°C
DSS	Zero Gate Voltage Drain Current	V _{DS} = 64 V, V _{GS} = 0 V			1	μA
I _{GSS}	Gate to Source Leakage Current	V_{GS} = ±20 V, V_{DS} = 0 V			±100	nA
On Chara	cteristics (Note 2)					
V _{GS(th)}	Gate to Source Threshold Voltage	V _{GS} = V _{DS} , I _D = 250 μA	2	3.1	4	V
$\frac{\Delta V_{GS(th)}}{\Delta T_J}$	Gate to Source Threshold Voltage Temperature Coefficient	$I_D = 250 \ \mu$ A, referenced to 25 °C		-8.5		mV/°C
r _{DS(on)}	Static Drain to Source On Resistance	V _{GS} = 10 V, I _D = 8 A		19	23	
		V _{GS} = 6 V, I _D = 4.6 A		26	37	mΩ
		V _{GS} = 10 V, I _D = 8 A, T _J = 125 °C 33		33	44	
9 _{FS}	Forward Transconductance	V _{DS} = 10 V, I _D = 8 A		21		S
-	Characteristics					
C _{iss}	Input Capacitance			780	1035	pF
C _{oss}	Output Capacitance	──V _{DS} = 50 V, V _{GS} = 0 V, f = 1 MHz		180	240	pF
C _{rss}	Reverse Transfer Capacitance			15	25	pF
R _g	Gate Resistance			0.4		Ω
Switching	g Characteristics					
t _{d(on)}	Turn-On Delay Time			7.6	15	ns
t _r	Rise Time	V _{DD} = 50 V, I _D = 8 A,		3.0	10	ns
t _{d(off)}	Turn-Off Delay Time	V_{GS} = 10 V, R_{GEN} = 6 Ω		13.4	24	ns
t _f	Fall Time			2.9	10	ns
Qg	Total Gate Charge	V_{GS} = 0 V to 10 V		13.4	19	nC
Qg	Total Gate Charge	V_{GS} = 0 V to 5 V V_{DD} = 50 V,		7.6	11	nC
Q _{gs}	Gate to Source Gate Charge	I _D = 8 A		4.0		nC
Q _{gd}	Gate to Drain "Miller" Charge			3.7		nC
Drain-Sou	urce Diode Characteristics					
V _{SD}	Source to Drain Diode Forward Voltage	$V_{GS} = 0 V, I_S = 8 A$ (Note 2)		0.8	1.3	V
		$V_{GS} = 0 V, I_S = 2.6 A$ (Note 2)		0.7	1.2	
t _{rr}	Reverse Recovery Time	I _F = 8 A, di/dt = 100 A/μs		43	68	ns
Q _{rr}	Reverse Recovery Charge	F,		43	68	nC



2. Pulse Test: Pulse Width < 300 $\mu s,$ Duty cycle < 2.0%. 3. Starting T_J = 25°C, L = 3 mH, I_{AS} = 9 A, V_{DD} = 80 V, V_{GS} = 10 V.

a. 40 °C/W when mounted on a 1 in² pad of 2 oz copper.



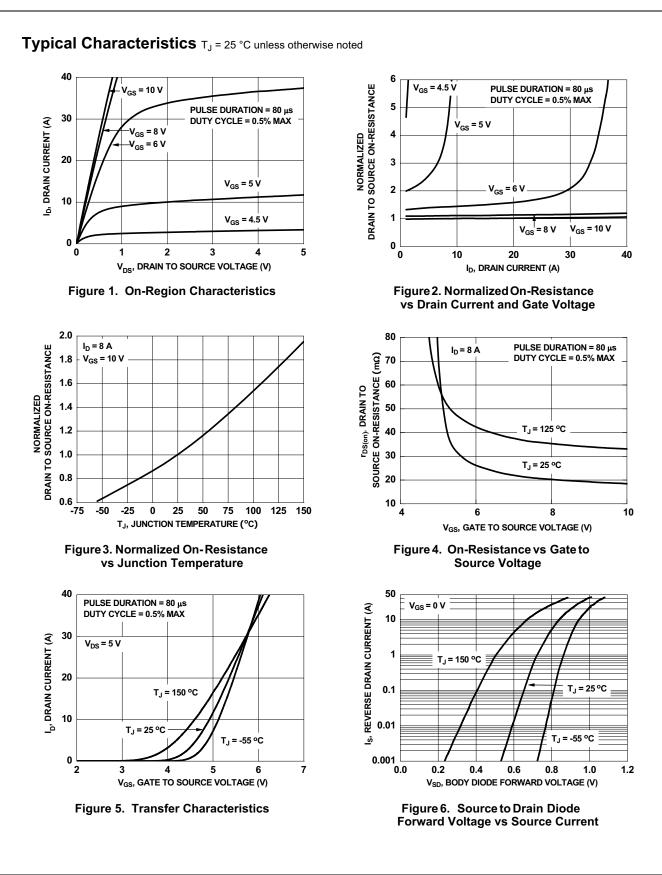
b. 96 °C/W when mounted on a minimum pad of 2 oz copper.

www.fairchildsemi.com

FDD86326 N-Channel Shielded Gate PowerTrench[®] MOSFET

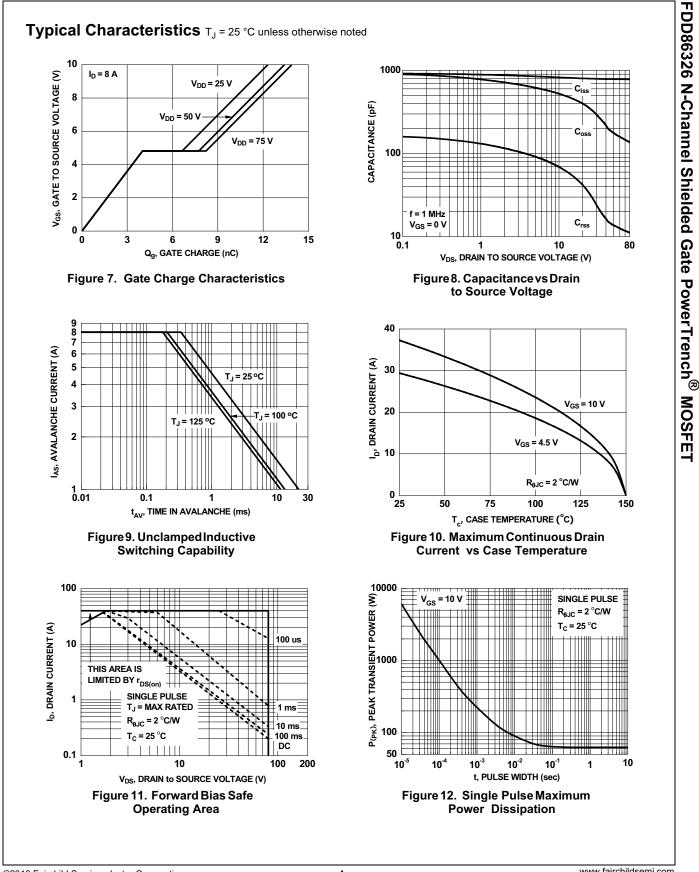
2

©2010 Fairchild Semiconductor Corporation FDD86326 Rev.C2



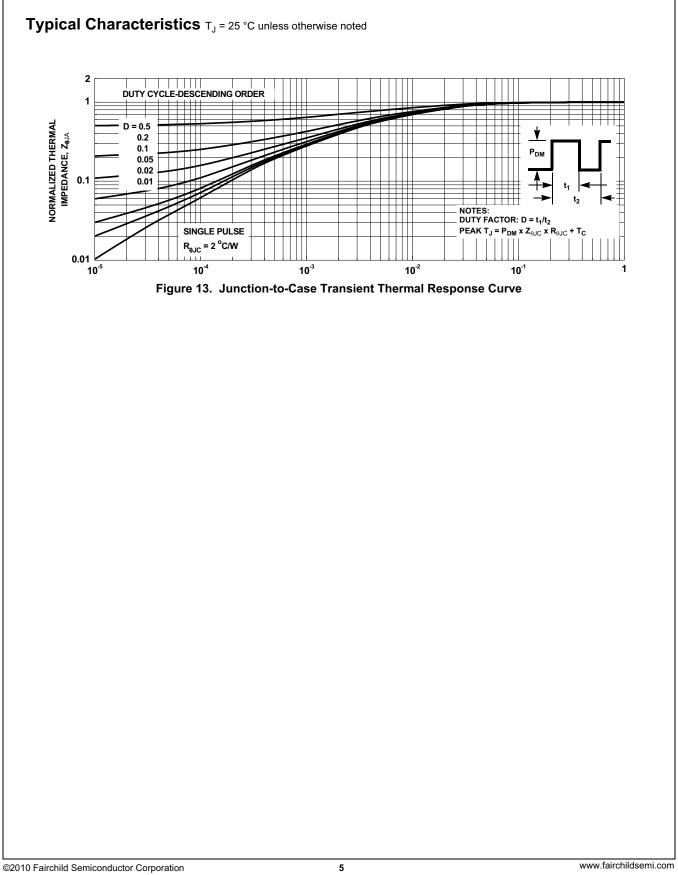
©2010 Fairchild Semiconductor Corporation FDD86326 Rev.C2

www.fairchildsemi.com



©2010 Fairchild Semiconductor Corporation FDD86326 Rev.C2

www.fairchildsemi.com





SEMICONDUCTOR

TRADEMARKS

The following includes registered and unregistered trademarks and service marks, owned by Fairchild Semiconductor and/or its global subsidiaries, and is not intended to be an exhaustive list of all such trademarks.

2Cool™ AccuPower™ AX-CAP®, BitSiC™ Build it Now™ CorePLUS™ CorePOWER™ CROSSVOLT™ CTI ™ Current Transfer Logic™ DEUXPEED[®] Dual Cool™ EcoSPARK[®] EfficentMax™ ESBC™

+ Fairchild® Fairchild Semiconductor® FACT Quiet Series™ FACT® FAST® FastvCore™ FETBench™

F-PFS™ FRFET® Global Power ResourceSM Green Bridge™ Green FPS™ Green FPS™ e-Series™ Gmax™ GTO™ IntelliMAX™ **ISOPLANAR™** Marking Small Speakers Sound Louder and Better™ MegaBuck™ MICROCOUPLER™ MicroFET™ MicroPak™ MicroPak2™ MillerDrive™ MotionMax™ mWSaver™ OptoHiT™ **OPTOLOGIC® OPTOPLANAR[®]**

FPS™

 $()_{\mathbb{B}}$ PowerTrench® PowerXS™ Programmable Active Droop™ OFFT[®] QS™ Quiet Series™ RapidConfigure™ Saving our world, 1mW/W/kW at a time™ SignalWise™ SmartMax™ SMART START™ Solutions for Your Success™ SPM® STEALTH™ SuperFET[®] SuperSOT™-3 SuperSOT™-6 SuperSOT™-8 SupreMOS®

Sync-Lock™ SYSTEM^{®*} GENERAL TinyBoost TinyBuck™ TinyCalc™ TinyLogic® TINYOPTO™ TinyPower™ TinyPWM™ TinyWire™ TranSiC[®] TriFault Detect™ TRUECURRENT®* μSerDes™ $\mu_{\scriptscriptstyle{\mathsf{Ser}}}$ UHC Ultra FRFET™

UniFET™ VCX™ VisualMax™ VoltagePlus™ XS™

*Trademarks of System General Corporation, used under license by Fairchild Semiconductor.

DISCLAIMER

FAIRCHILD SEMICONDUCTOR RESERVES THE RIGHT TO MAKE CHANGES WITHOUT FURTHER NOTICE TO ANY PRODUCTS HEREIN TO IMPROVE RELIABILITY, FUNCTION, OR DESIGN. FAIRCHILD DOES NOT ASSUME ANY LIABILITY ARISING OUT OF THE APPLICATION OR USE OF ANY PRODUCT OR CIRCUIT DESCRIBED HEREIN; NEITHER DOES IT CONVEY ANY LICENSE UNDER ITS PATENT RIGHTS, NOR THE RIGHTS OF OTHERS. THESE SPECIFICATIONS DO NOT EXPAND THE TERMS OF FAIRCHILD'S WORLDWIDE TERMS AND CONDITIONS, SPECIFICALLY THE WARRANTY THEREIN, WHICH COVERS THESE PRODUCTS.

SvncFET™

LIFE SUPPORT POLICY FAIRCHILD'S PRODUCTS ARE NOT AUTHORIZED FOR USE AS CRITICAL COMPONENTS IN LIFE SUPPORT DEVICES OR SYSTEMS WITHOUT THE EXPRESS WRITTEN APPROVAL OF FAIRCHILD SEMICONDUCTOR CORPORATION.

As used here in:

- Life support devices or systems are devices or systems which, (a) are intended for surgical implant into the body or (b) support or sustain life, and (c) whose failure to perform when properly used in accordance with instructions for use provided in the labeling, can be reasonably expected to result in a significant injury of the user.
- A critical component in any component of a life support, device, or system whose failure to perform can be reasonably expected to cause the failure of the life support device or system, or to affect its safety or effectiveness.

ANTI-COUNTERFEITING POLICY

Fairchild Semiconductor Corporation's Anti-Counterfeiting Policy. Fairchild's Anti-Counterfeiting Policy is also stated on our external website, www.Fairchildsemi.com, under Sales Support. Counterfeiting of semiconductor parts is a growing problem in the industry. All manufactures of semiconductor products are experiencing counterfeiting of their

parts. Customers who inadvertently purchase counterfeit parts experience many problems such as loss of brand reputation, substandard performance, failed application, and increased cost of production and manufacturing delays. Fairchild is taking strong measures to protect ourselves and our customers from the proliferation of counterfeit parts. Fairchild strongly encourages customers to purchase Fairchild parts either directly from Fairchild or from Authorized Fairchild Distributors who are listed by country on our web page cited above. Products customers buy either from Fairchild directly or from Authorized Fairchild Distributors are genuine parts, have full traceability, meet Fairchild's quality standards for handing and storage and provide access to Fairchild's full range of up-to-date technical and product information. Fairchild and our Authorized Distributors will stand behind all warranties and will appropriately address and warranty issues that may arise. Fairchild will not provide any warranty coverage or other assistance for parts bought from Unauthorized Sources. Fairchild is committed to combat this global problem and encourage our customers to do their part in stopping this practice by buying direct or from authorized distributors.

PRODUCT STATUS DEFINITIONS Definition of Terms

Datasheet Identification Product Status		Product Status Definition		
Advance Information	Formative / In Design	Datasheet contains the design specifications for product development. Specifications may change in any manner without notice.		
Preliminary	First Production	Datasheet contains preliminary data; supplementary data will be published at a later date. Fairchild Semiconductor reserves the right to make changes at any time without notice to improve design.		
No Identification Needed Full Production Datasheet contains final specifications. Fairchild Semiconductor reserves make changes at any time without notice to improve the design.		Datasheet contains final specifications. Fairchild Semiconductor reserves the right to make changes at any time without notice to improve the design.		
Obsolete	Not In Production	Datasheet contains specifications on a product that is discontinued by Fairchild Semiconductor. The datasheet is for reference information only.		

Rev. 164 www.fairchildsemi.com