

# SUR528H

#### Epitaxial planar NPN silicon transistor

### **Description**

• Dual chip digital transistor

#### **Features**

- Two SRC1210 chips in SOT-353 package
- Simplify circuit design
- Reduce a quantity of parts and manufacturing process

Package: SOT-353

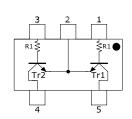
### **Ordering Information**

Type NO.	Marking	Package Code		
SUR528H	28H□	SOT-353		

☐ : Year & Week Code

### **Equivalent circuit & PIN Connections**





	$\mathbf{R}_1$
Tr1	4.7ΚΩ
Tr2	4.7ΚΩ

#### **PIN Connections**

- 1. IN 1
- 2. COMMON 1,2
- 3. IN 2
- 4. OUT 2
- 5. OUT 1

Absolute Maximu... Ratings [Tr1,Tr2]

(Ta=25°C)

Characteristic	Symbol	Rating	Unit	
Output voltage	Vo	V <sub>o</sub> 50		
Input voltage	VI	20, -5	V	
Output current	I <sub>O</sub>	100	mA	
Power dissipation	P <sub>D</sub> **	200	mW	
Junction temperature	T <sub>3</sub>	150	°C	
Storage temperature range	$T_{stg}$	-55 ~ 150	°C	

\*: Total rating

KSD-R5R012-001

# **Electrical Characteristics** [Tr1,Tr2]

 $(Ta=25^{\circ}C)$ 

Characteristic	Symbol	Test Condition	Min.	Тур.	Max.	Unit
Output cut-off current	I <sub>O(OFF)</sub>	V <sub>O</sub> =50V, V <sub>I</sub> =0	-	-	500	nA
DC current gain	$G_{\mathrm{I}}$	V <sub>O</sub> =5V, I <sub>O</sub> =10mA	120	-	-	ı
Output voltage	V <sub>O(ON)</sub>	I <sub>O</sub> =10mA, I <sub>I</sub> =0.5mA	-	0.1	0.3	V
Input voltage (ON)	$V_{I(ON)}$	V <sub>O</sub> =0.2V, I <sub>O</sub> =5mA	-	0.8	1.2	V
Input voltage (OFF)	$V_{I(OFF)}$	V <sub>O</sub> =5V, I <sub>O</sub> =0.1mA	0.3	0.55	-	V
Transition frequency	f <sub>T</sub> *	V <sub>O</sub> =10V, I <sub>O</sub> =5mA, f=1MHz	-	200	-	MHz
Input current	II	V <sub>I</sub> =5V, I <sub>O</sub> =0	-	-	1.8	mA
Input resistor (Input to base)	R <sub>1</sub>	-	3.3	4.7	6.1	ΚΩ

<sup>\* :</sup> Characteristic of transistor only

KSD-R5R012-001 2

## **Electrical Characteristic Curves**

### [Tr1,Tr2]

Fig. 1  $I_O$  -  $V_{I(ON)}$ 

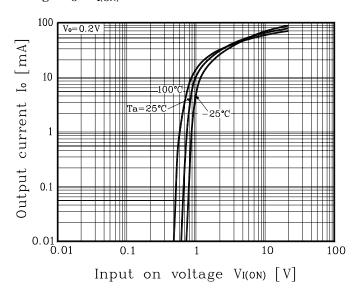


Fig. 2  $I_O$  -  $V_{I(OFF)}$ 

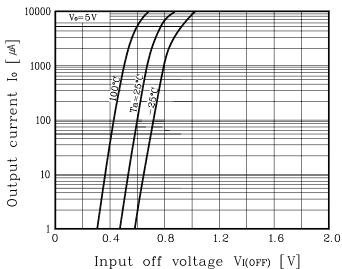
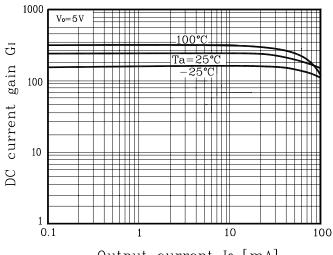
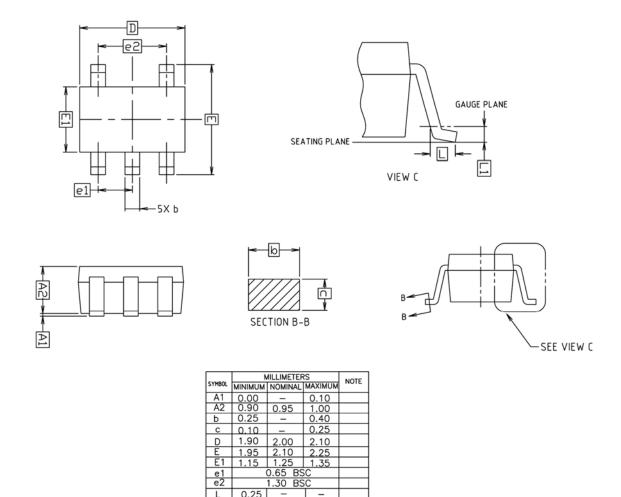


Fig. 3  $G_I$  -  $I_O$ 

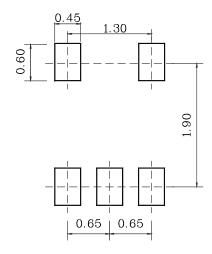


Output current Io [mA]

# **Outline Dimension**



### \* Recommend PCB solder land [Unit: mm]



KSD-R5R012-001

4

The AUK Corp. products are intended for the use as components in general electronic equipment (Office and communication equipment, measuring equipment, home appliance, etc.).

Please make sure that you consult with us before you use these AUK Corp. products in equipments which require high quality and / or reliability, and in equipments which could have major impact to the welfare of human life(atomic energy control, airplane, spaceship, transportation, combustion control, all types of safety device, etc.). AUK Corp. cannot accept liability to any damage which may occur in case these AUK Corp. products were used in the mentioned equipments without prior consultation with AUK Corp..

Specifications mentioned in this publication are subject to change without notice.

KSD-R5R012-001 5