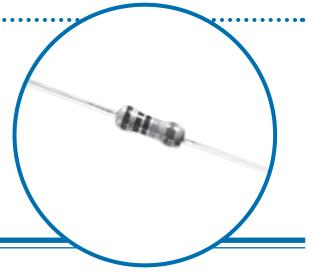
# Precision Metal Film Resistors



#### PR series

- Low cost precision resistors
- Tolerances down to ±0.1%
- TCR down to 15ppm/°C

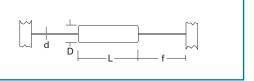


## **Electrical Data**

		PR4	PR5	
Power rating at 70°C	watts	0.25	0.5	
Resistance range	ohms	100R – 1M		
Limiting element voltage	volts	250	350	
TCR (20°C to 70°C)	ppm/°C	≤240K: 15, 25, 50		
Resistance tolerance	%	≤500K: 0.1, 0.25, 0.5, 1		
Standard values		E24, E96		
Thermal impedance	°C/watt	140	112	
Ambient temperature range	°C	-55 to 155		

# Physical Data

Dimensions (mm) & Weight (g)							
Type	L Max	D Max	f min	d nom	PC mounting centres	Min. bend radius	Wt. nom
PR4	6.2	2.5	21	0.6	10.2	0.6	0.3
PR5	9.0	3.6	19.6	0.8	12.7	1.2	0.5



#### Construction

The resistance element is a precisely controlled thin film of metal alloy sputtered on to a high purity ceramic core, protected by a moisture-resistant, high dielectric strength coating applied so that terminations remain completely clear.

This permits a well defined body length (clean lead to clean lead dimension L).

#### **Terminations**

Material Hot tin dipped copper wire

**Strength** The terminations meet the requirements of

IEC 68.2.21

**Solderability** The terminations meet the requirements of

IEC 115-1, Clause 4.17.3.2

#### Marking

Resistors are colour coded with 5 bands. IEC 62 colours are used.

#### **Solvent Resistance**

The body protection and marking are resistant to all normal industrial cleaning solvents suitable for printed circuits.

#### **General Note**

Welwyn Components reserves the right to make changes in product specification without notice or liability. All information is subject to Welwyn's own data and is considered accurate at time of going to print.



# Precision Metal Film Resistors

PR series



### Performance Data

		Maximum
Load: 1000 hours at 70°C	ΔR %	0.5
Derating from rated power at 70°C		zero at 155°C
Short term overload	ΔR %	0.25
Climatic	ΔR %	0.5
Climatic category		55/125/56
Long term damp heat	ΔR %	0.5
Temperature rapid change	ΔR %	0.25
Resistance to solder heat	ΔR %	0.25
Vibration and bump	ΔR %	0.1
Insulation resistance	ohms	> 1G
Voltage proof	volts	PR4: 500 min, PR5: 700 min

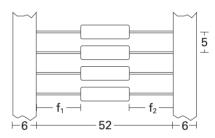
#### **Packaging**

All PR resistors are supplied tape packed ready for loading on to automatic sequencing and insertion machines.

Component wires will not protrude beyond the outside edge of the tapes.

Alternative packaging available by request.

Lead formed resistors can also be supplied. Standard options of Lancet, Radial and Goalpost forming are available.



Body location  $f_1 - f_2 \le 1.4 \text{ mm}$ 

# Ordering Procedure

Example: PR4 with TCR of 15ppm/°C at 10 kilohms and 0.1% tolerance in an ammo pack box of 5000 pieces -

