

Film capacitors - AC capacitors

EPCOS Feida Motor Run Capacitors

Series/Type: CBB66 - Single Capacitor P2 Aluminum Can Oval

Ordering code: B33360 / 61/ 62 / 64

Date: November 2009

Version:

Film capacitors – AC capacitors

EPCOS Feida Motor Run CapacitorsCBB66 - Single Capacitor P2 Aluminum Can Oval

Construction

■ Dielectric: polypropylene film ■ Electrode: Metallized film

Aluminum can, metal top

Filling material: Vegetable oil, PCB free ■ Insulator material as per IEC 60335-1

Features

- Self-healing properties
- Low dissipation factor
- Overpressure disconnection device
- Highest safety level P2 to IEC 60252-1 2001-02
- High insulation resistance
- IEC/EN 60335 compatible



Typical applications

For general sine wave applications, mainly as motor run capacitor

Terminals

■ 1+1, 2+2, 2+4, 4+4 fast-on terminal #250 style

| Technical data and specifications | | | | | | |
|------------------------------------------------------------|------------------------------------------|--|--|--|--|--|
| Reference standards UL 810 / IEC 60252-1 / EIA 456 A Jan.8 | | | | | | |
| Safety class to IEC 60252-1 2001-02 | P2 | | | | | |
| Life expectancy to IEC 60252 2001 | 250 450V: 10 000h (Class B) | | | | | |
| Life expectancy to EIA 456 A Jan. 89 | 60 000 hours at 95% survival rate | | | | | |
| Rated capacitance C _R | 350µF | | | | | |
| Tolerance | ±5% other tolerances on request | | | | | |
| Rated voltage V _R | 250 / 370 / 400 / 450VAC | | | | | |
| Rated frequency f _R | 50/60 Hz | | | | | |
| Maximum ratings | | | | | | |
| Maximum permissible voltage V _{max} | $1.1 \cdot V_R$ (V_R = Rated voltage) | | | | | |
| Maximum permissible current I _{max} | $1.3 \cdot I_R$ (I_R = Rated current) | | | | | |



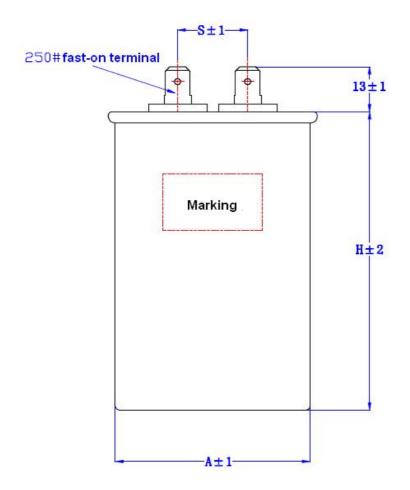
Film capacitors – AC capacitors


EPCOS Feida Motor Run CapacitorsCBB66 - Single Capacitor P2 Aluminum Can Oval

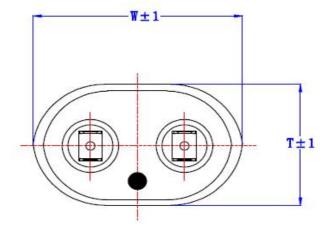
| Test data | | | |
|---------------------------------------------------------------------------------------------------------------------------------|--------------------------------------------------------------|--|--|
| AC test voltage terminal to terminal V _{TT} | 2.0 · V _R , 10 s | | |
| Insulation voltage terminals to case | 3000 V AC, 2 s | | |
| Insulation resistance R_{ins} or time constant τ at 20 °C, rel. Humidity \leq 65% (minimum as-delivered values) | 10000 M Ω • μ F | | |
| Dissipation factor tan δ at 20 °C | ≤ 2.0 · 10 ⁻³ (100 Hz) | | |
| Maximum rate of voltage rise dV/dt _{max} | 10 V/μs | | |
| Climatic data | | | |
| Climatic category | 40/070/21 | | |
| Lower category T _{min} | -40 °C | | |
| Upper category T _{max} | +70 °C | | |
| Damp heat test t _{test} | 21 days | | |
| Mechanical and thermal properties of insulation terminal r | naterial | | |
| Ball pressure test to IEC 60309-1 sec. 27.3 | 20 N at 125°C | | |
| UL 94 specification | V0 compatible | | |
| Glow wire test to IEC60335-1 / IEC 60695-2-1/1 Test temperature 550 °C for $I_R \le 0.5 A$ and 750 °C for $I_R > 0.5 A$ | Self-extinguishing within 2 seconds of withdrawing glow wire | | |
| Compatibility to RoHS | | | |
| Compliance to directive 2002/95/EC | RoHS | | |
| Approvals: See table for approved ratings | | | |
| C N US UL 810 files E241095 | Protected up to 5000 AFC | | |
| 250/300/370/400450Vac | -10,000 AFC under approval | | |



Dimensional drawings CBB 66 (B3336*) series







| Terminal option | |
|-------------------------------------------------------------------------------------------------|-----------------------------------------------|
| 0 1+1 fast-on terminals 1 2+4 fast-on terminals 2 2+2 fast-on terminals 4 4+4 fast-on terminals | |
| 50 – Flat Oval Aluminum Can | 70 – M8 bolt: Oval Aluminum Can |
| | Stud M85x1.25 Star Weether 6 mm Nut M6x1.25 |



Ordering codes and packing units

| | | | | | Dimensions | | Pack- | |
|------|----|------|------|----|----------------------------------|-------------------|-------|----|
| VR | CR | W | T | S | Dimensions $B \times A \times H$ | Ordering code | ing | UL |
| V AC | μF | mm | mm | mm | | Ordening code | units | OL |
| | | | | | mm | | pcs | |
| | 3 | 54.5 | 34.5 | 20 | 31.5×51.5×55 | B3336*-A1305-J0## | 120 | |
| | 4 | 54.5 | 34.5 | 20 | 31.5×51.5×55 | B3336*-A1405-J0## | 120 | |
| | 5 | 54.5 | 34.5 | 20 | 31.5×51.5×55 | B3336*-A1505-J0## | 120 | |
| | 6 | 54.5 | 34.5 | 20 | 31.5×51.5×55 | B3336*-A1605-J0## | 120 | _ |
| | 7 | 54.5 | 34.5 | 20 | 31.5×51.5×55 | B3336*-A1705-J0## | 120 | |
| | 8 | 54.5 | 34.5 | 20 | 31.5×51.5×55 | B3336*-A1805-J0## | 120 | |
| | 10 | 54.5 | 34.5 | 20 | 31.5×51.5×65 | B3336*-A1106-J0## | 120 | |
| 250 | 12 | 54.5 | 34.5 | 20 | 31.5×51.5×65 | B3336*-A1126-J0## | 120 | |
| 250 | 15 | 54.5 | 34.5 | 20 | 31.5×51.5×65 | B3336*-A1156-J0## | 120 | |
| | 20 | 54.5 | 34.5 | 20 | 31.5×51.5×75 | B3336*-A1206-J0## | 120 | |
| | 25 | 54.5 | 34.5 | 20 | 31.5×51.5×75 | B3336*-A1256-J0## | 120 | |
| | 30 | 54.5 | 34.5 | 20 | 31.5×51.5×75 | B3336*-A1306-J0## | 120 | |
| | 35 | 73 | 48 | 20 | 45×70×65 | B3336*-A1356-J0## | 60 | |
| | 40 | 73 | 48 | 20 | 45×70×75 | B3336*-A1406-J0## | 60 | |
| | 45 | 73 | 48 | 20 | 45×70×75 | B3336*-A1456-J0## | 60 | |
| | 50 | 73 | 48 | 20 | 45×70×75 | B3336*-A1506-J0## | 60 | |
| | 3 | 54.5 | 34.5 | 20 | 31.5×51.5×55 | B3336*-A3305-J0## | 120 | |
| | 4 | 54.5 | 34.5 | 20 | 31.5×51.5×55 | B3336*-A3405-J0## | 120 | |
| | 5 | 54.5 | 34.5 | 20 | 31.5×51.5×55 | B3336*-A3505-J0## | 120 | |
| | 6 | 54.5 | 34.5 | 20 | 31.5×51.5×55 | B3336*-A3605-J0## | 120 | |
| | 7 | 54.5 | 34.5 | 20 | 31.5×51.5×55 | B3336*-A3705-J0## | 120 | |
| | 8 | 54.5 | 34.5 | 20 | 31.5×51.5×55 | B3336*-A3805-J0## | 120 | |
| | 10 | 54.5 | 34.5 | 20 | 31.5×51.5×65 | B3336*-A3106-J0## | 120 | |
| | 12 | 54.5 | 34.5 | 20 | 31.5×51.5×65 | B3336*-A3126-J0## | 120 | |
| | 15 | 54.5 | 34.5 | 20 | 31.5×51.5×75 | B3336*-A3156-J0## | 120 | |
| 370 | 20 | 73 | 48 | 20 | 45×70×65 | B3336*-A3206-J0## | 60 | |
| | 25 | 73 | 48 | 20 | 45×70×65 | B3336*-A3256-J0## | 60 | |
| | 30 | 73 | 48 | 20 | 45×70×75 | B3336*-A3306-J0## | 60 | |
| | 35 | 73 | 48 | 20 | 45×70×75 | B3336*-A3356-J0## | 60 | |
| | 40 | 73 | 48 | 20 | 45×70×85 | B3336*-A3406-J0## | 60 | |
| | 45 | 73 | 48 | 20 | 45×70×100 | B3336*-A3456-J0## | 60 | |
| | 50 | 73 | 48 | 20 | 45×70×100 | B3336*-A3506-J0## | 60 | |





| VR | CR | W | Т | S | Dimensions | Ordering code | Pack- | UL |
|------|----|------------|------|------|-------------------------|-------------------|-------|----|
| V AC | μF | mm | mm | mm | $B {	imes} A {	imes} H$ | - | ing | |
| | | | | | mm | | units | |
| | 2 | 545 | 24.5 | - 00 | 24 5054 5055 | D2220* A420E 10## | pcs | |
| | 3 | 54.5 | 34.5 | 20 | 31.5×51.5×55 | B3336*-A4305-J0## | 120 | |
| | 4 | 54.5 | 34.5 | 20 | 31.5×51.5×55 | B3336*-A4405-J0## | 120 | |
| | 5 | 54.5 | 34.5 | 20 | 31.5×51.5×55 | B3336*-A4505-J0## | 120 | |
| | 6 | 54.5 | 34.5 | 20 | 31.5×51.5×55 | B3336*-A4605-J0## | 120 | |
| | 7 | 54.5 | 34.5 | 20 | 31.5×51.5×55 | B3336*-A4705-J0## | 120 | |
| | 8 | 54.5 | 34.5 | 20 | 31.5×51.5×55 | B3336*-A4805-J0## | 120 | |
| | 10 | 54.5 | 34.5 | 20 | 31.5×51.5×65 | B3336*-A4106-J0## | 120 | |
| | 12 | 54.5 | 34.5 | 20 | 31.5×51.5×65 | B3336*-A4126-J0## | 120 | |
| | 15 | 54.5 | 34.5 | 20 | 31.5×51.5×75 | B3336*-A4156-J0## | 120 | |
| 400 | 20 | 73 | 48 | 20 | 45×70×65 | B3336*-A4206-J0## | 60 | |
| | 25 | 73 | 48 | 20 | 45×70×65 | B3336*-A4256-J0## | 60 | |
| | 30 | 73 | 48 | 20 | 45×70×75 | B3336*-A4306-J0## | 60 | |
| | 35 | 73 | 48 | 20 | 45×70×75 | B3336*-A4356-J0## | 60 | |
| | 40 | 73 | 48 | 20 | 45×70×85 | B3336*-A4406-J0## | 60 | |
| | 45 | 73 | 48 | 20 | 45×70×100 | B3336*-A4456-J0## | 60 | |
| | 50 | 73 | 48 | 20 | 45×70×100 | B3336*-A4506-J0## | 60 | |
| | 3 | 54.5 | 34.5 | 20 | 31.5×51.5×55 | B3336*-A6305-J0## | 120 | |
| | 4 | 54.5 | 34.5 | 20 | 31.5×51.5×55 | B3336*-A6405-J0## | 120 | |
| | 5 | 54.5 | 34.5 | 20 | 31.5×51.5×55 | B3336*-A6505-J0## | 120 | |
| | 6 | 54.5 | 34.5 | 20 | 31.5×51.5×55 | B3336*-A6605-J0## | 120 | |
| | 7 | 54.5 | 34.5 | 20 | 31.5×51.5×65 | B3336*-A6705-J0## | 120 | |
| | 8 | 54.5 | 34.5 | 20 | 31.5×51.5×65 | B3336*-A6805-J0## | 120 | |
| | 10 | 54.5 | 34.5 | 20 | 31.5×51.5×75 | B3336*-A6106-J0## | 120 | |
| 450 | 12 | 54.5 | 34.5 | 20 | 31.5×51.5×75 | B3336*-A6126-J0## | 120 | |
| 450 | 15 | 73 | 48 | 20 | 45×70×65 | B3336*-A6156-J0## | 60 | |
| | 20 | 73 | 48 | 20 | 45×70×65 | B3336*-A6206-J0## | 60 | |
| | 25 | 73 | 48 | 20 | 45×70×75 | B3336*-A6256-J0## | 60 | |
| | 30 | 73 | 48 | 20 | 45×70×85 | B3336*-A6306-J0## | 60 | |
| | 35 | 73 | 48 | 20 | 45×70×100 | B3336*-A6356-J0## | 60 | |
| | 40 | 73 | 48 | 20 | 45×70×100 | B3336*-A6406-J0## | 60 | |
| | 45 | 93 | 51 | 20 | 48×90×75 | B3336*-A6456-J0## | 45 | |
| | 50 | 93 | 51 | 20 | 48×90×85 | B3336*-A6506-J0## | 45 | |
| | _ | | | • | | | | |



Film capacitors – AC capacitors

B33360 / 61/ 62 / 64

EPCOS Feida Motor Run CapacitorsCBB66 - Single Capacitor P2 Aluminum Can Oval

- 1. For terminals replace (*) by:
 - 0 1+1 fast-on terminals
 - 1 2+4 fast-on terminals
 - 2 2+2 fast-on terminals
 - 4 4+4 fast-on terminals
- 2. For construction of mouting device replace (##) by:
 - 50 Flat Oval Aluminum Can
 - 70 M8 bolt: Oval Aluminum Can

⚠ Please read "Applications warning, installation and maintenance instructions" and the "ZVEI - General safety recommendations for power capacitors", which are available on the Internet at **www.epcos.com/ac_capacitors**, to ensure optimum performance and to prevent products from failing, and in worst case, bursting and fire. Information given in the data sheet reflects typical specifications.



Important notes

The following applies to all products named in this publication:

- 1. Some parts of this publication contain statements about the suitability of our products for certain areas of application. These statements are based on our knowledge of typical requirements that are often placed on our products in the areas of application concerned. We nevertheless expressly point out that such statements cannot be regarded as binding statements about the suitability of our products for a particular customer application. As a rule, EPCOS is either unfamiliar with individual customer applications or less familiar with them than the customers themselves. For these reasons, it is always ultimately incumbent on the customer to check and decide whether an EPCOS product with the properties described in the product specification is suitable for use in a particular customer application.
- 2. We also point out that in individual cases, a malfunction of electronic components or failure before the end of their usual service life cannot be completely ruled out in the current state of the art, even if they are operated as specified. In customer applications requiring a very high level of operational safety and especially in customer applications in which the malfunction or failure of an electronic component could endanger human life or health (e.g. in accident prevention or life-saving systems), it must therefore be ensured by means of suitable design of the customer application or other action taken by the customer (e.g. installation of protective circuitry or redundancy) that no injury or damage is sustained by third parties in the event of malfunction or failure of an electronic component.
- 3. The warnings, cautions and product-specific notes must be observed.
- 4. In order to satisfy certain technical requirements, some of the products described in this publication may contain substances subject to restrictions in certain jurisdictions (e.g. because they are classed as hazardous). Useful information on this will be found in our Material Data Sheets on the Internet (www.epcos.com/material). Should you have any more detailed questions, please contact our sales offices.
- 5. We constantly strive to improve our products. Consequently, the products described in this publication may change from time to time. The same is true of the corresponding product specifications. Please check therefore to what extent product descriptions and specifications contained in this publication are still applicable before or when you place an order. We also reserve the right to discontinue production and delivery of products. Consequently, we cannot guarantee that all products named in this publication will always be available. The aforementioned does not apply in the case of individual agreements deviating from the foregoing for customer-specific products.
- 6. Unless otherwise agreed in individual contracts, all orders are subject to the current version of the "General Terms of Delivery for Products and Services in the Electrical Industry" published by the German Electrical and Electronics Industry Association (ZVEI).
- 7. The trade names EPCOS, BAOKE, Alu-X, CeraDiode, CSSP, CTVS, DSSP, MiniBlue, MKK, MLSC, MotorCap, PCC, PhaseCap, PhaseMod, SIFERRIT, SIFI, SIKOREL, SilverCap, SIMDAD, SIMID, SineFormer, SIOV, SIP5D, SIP5K, ThermoFuse, WindCap are trademarks registered or pending in Europe and in other countries. Further information will be found on the Internet at www.epcos.com/trademarks.